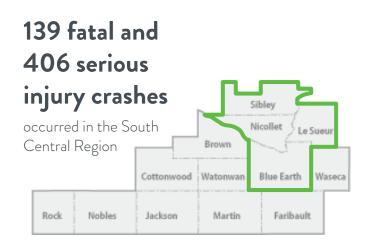




Regional Summary: South Central Region



Most South Central Region fatal and serious injury crashes occurred in Blue Earth (21%), Sibley (9%), Nicollet (9%), and Le Sueur (9%) Counties.

Regional Crash Data from 2014 - 2018.



Top 5

Focus Areas

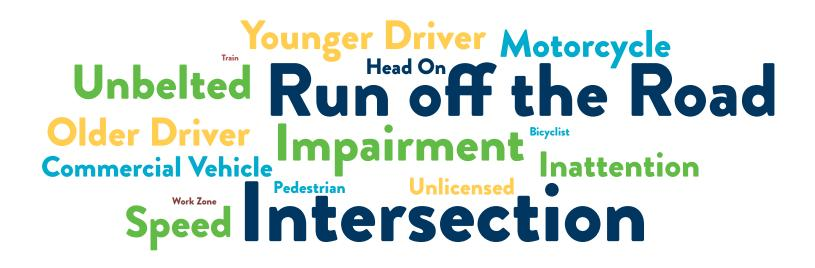
These 5 focus areas account for the most **fatal and serious injury crashes** regionally:

- Intersections (44%)
- Run off the Road (38%)
- Impairment (26%)
- Unbelted (23%)
- Speed (21%)

All, except unbelted, are also statewide top focus areas.

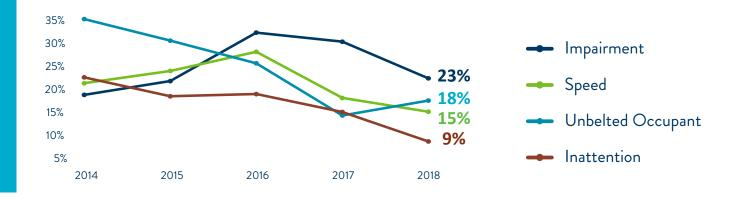


The size of the words or phrases represent the number of fatal or serious crashes in the region.

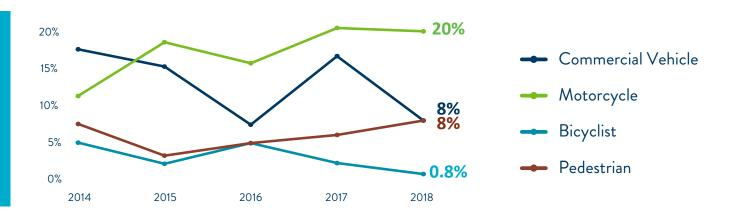








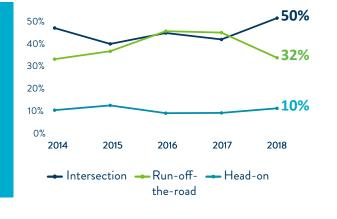
MODES



DRIVERS



ENGINEERING



COMPLEX ENVIRONMENTS

